

### **Technical Data**



- High Surge Energy
- Non-Inductive
- Replace Carbon Composition

The RT/RL Series of non-inductive, ceramic composite resistors are ideal for circuitry associated with surges, high peak power / high energy, replacing carbon composition resistors which can be difficult to source.

They offer enhanced performance in:

- High voltage power supplies
- R-C snubber circuits
- Inrush limiters

In pulsed applications, these compact resistors distribute the energy uniformly throughout their structure, resulting in low thermal stress. The result is increased reliability, and in many cases reduced size, compared to wire or film types.

The solvent-resistant epoxy coating allows operation in almost any environment.

| Part Number | Style  | Resistance <sup>1</sup> $(\Omega)$ | Impulse Volts <sup>2</sup> (V) | P <sub>avg.</sub> 3 (W) | Energy <sup>4</sup><br>(J) | L <sub>max</sub><br>(mm) | D <sub>max</sub> (mm) | Leads<br>(AWG) | Lead<br>Style |
|-------------|--------|------------------------------------|--------------------------------|-------------------------|----------------------------|--------------------------|-----------------------|----------------|---------------|
| RT818YXXXZ  | Axial  | 10-47K                             | 7500                           | 2.0                     | 70                         | 21.0                     | 8.1                   | 20             | Α             |
| RL818YXXXZ  | Radial | 18-47K                             | 7500                           | 2.0                     | 70                         | 21.0                     | 8.1                   | 20             | A/D           |

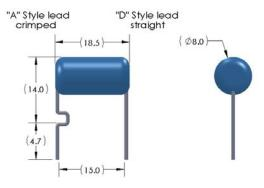
Notes:  $^{1}$  E12 standard values, +/-20% or +/-10%

 $^2$  Standardized for  $50\Omega$  resistor in air,  $\,^3$  Free air, 25°C ambient  $\,^4$  max single impulse @ 25°C 1.2/50µsec pulse width\*

### RT series—Axial Lead

# ØD \_\_\_\_\_\_ (48) \_\_\_\_\_

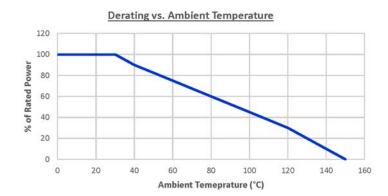
## RL series-Radial Lead

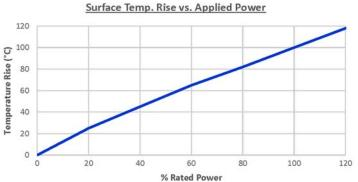


Dimensions are in mm.
\*For non standard configurations, please contact HVR APC Engineering—engineering@hvrapc.com



# **Technical Data**





# **Ordering Information**

